

2018 Housing Wealth Gains Report Gary-Hammond IN



Homeownership and Wealth

Homeownership is associated with higher wealth. In 2016, homeowners' median net worth was \$231,400, or 45 times the median net worth of renters. Housing was the largest source of wealth: the average net housing wealth was \$197,500 — 85 percent of median homeowners' net worth.

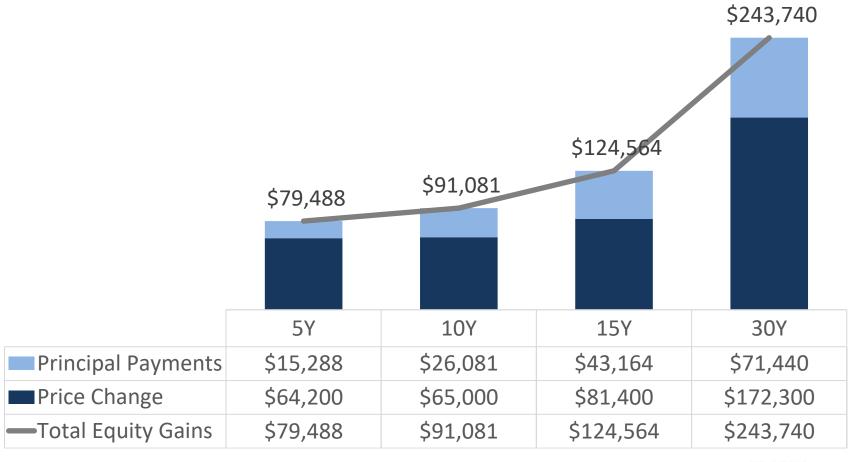
Median Family Net Worth (in Thous. \$)

Year	Homeowners	Renters	Ratio
1989	\$187.2	\$3.6	52.0
1992	\$165.8	\$5.4	30.7
1995	\$163.1	\$7.6	21.5
1998	\$194.9	\$6.3	30.9
2001	\$233.8	\$6.5	36.0
2004	\$234.9	\$5.1	46.1
2007	\$271.9	\$5.9	46.1
2010	\$192.8	\$5.6	34.4
2013	\$201.5	\$5.5	36.6
2016	\$231.4	\$5.2	44.5

Source: Federal Reserve Board, Survey of Consumer Finances

Wealth (Equity) Gains in 2018 on a Typical Single-family Existing Home Purchased 5, 10, 15, 30 Years Ago

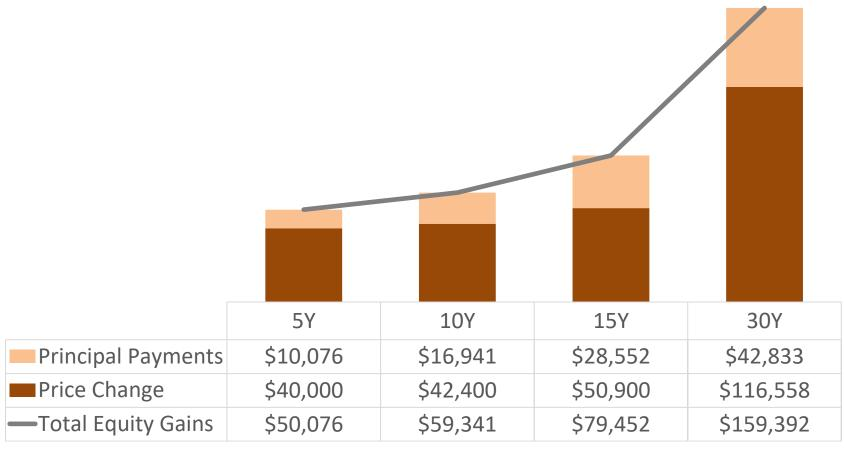
United States





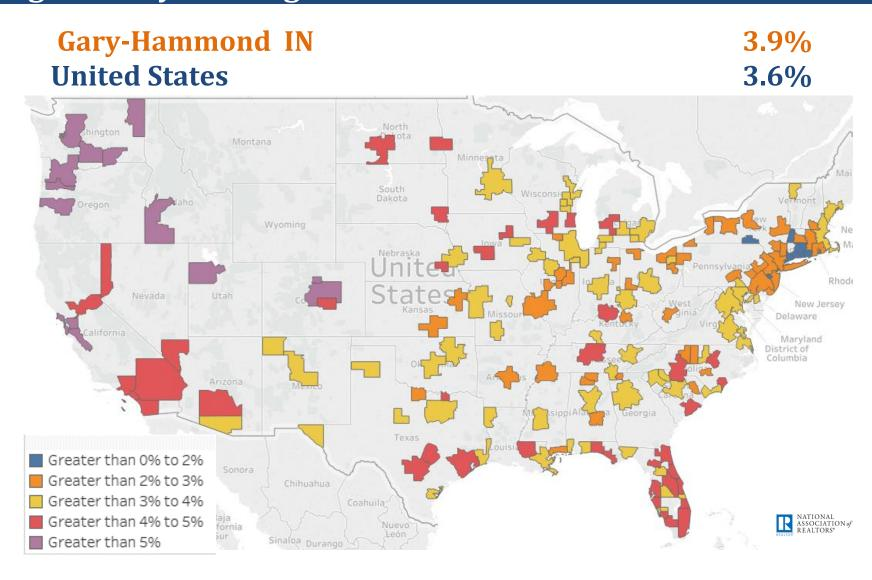
Wealth (Equity) Gains in 2018 on a Typical Single-family Existing Home Purchased 5, 10, 15, 30 Years Ago

Gary-Hammond IN

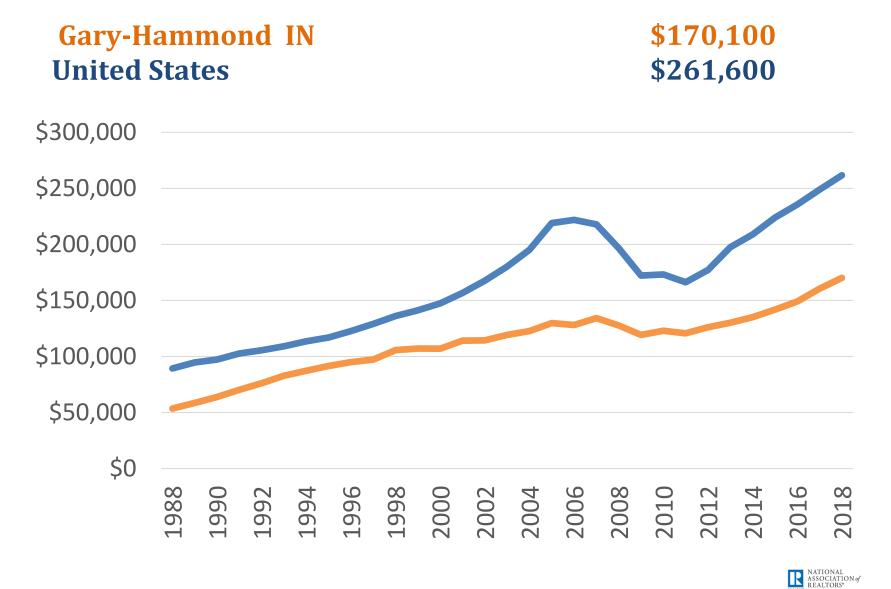




30-Year Average Annual Percent Price Change for a Single-family Existing Home in 2018



2018 Median Sales Price, Single-family Existing Home



Methodology

Changes in home prices and principal payments lead to changes in housing wealth.

The National Association of REALTORS® calculated the wealth gains from purchasing a single-family existing home at the median sales price with a 30-year fixed rate mortgage financing and 20 percent downpayment over 5,10,15,30 year-holding periods. Metro area delineations change so data may not be available for some periods. The estimates are illustrative of the typical change in housing wealth; actual gains or losses will vary by property.

Calculation of change in housing wealth(equity) over holding period (n years):

Housing wealth (Equity) = Assets - Liabilities

- (1) Housing wealth (Equity) at time of Purchase = Market Value (Sales Price) Loan
- (2) Housing wealth (Equity) at Year n = Market Value at Year n (Loan -Total Principal Payments)

Housing wealth (Equity) Gains at Year n = (2) - (1)

Housing wealth (Equity) Gains at Year n = (Market Value, Year n - Sales Price) + Total Principal Payments

Calculation of annual percent change in home prices over 30 years:

Compounded annual growth rate= $((Market value at n=30)/(Market value at time of purchase))^(1/30))-1$ In metro areas for which the data is not available in the last 30 years, the growth rate is calculated over the years for which data is available.

Sources of data:

NAR Median sale price for single-family existing home; Freddie Mac 30-year fixed mortgage rate; Federal Housing Finance Agency Home Price Index

©2019 National Association of REALTORS®

All Rights Reserved.

May not be reprinted in whole or in part without permission of the National Association of REALTORS[®]. For reprint information, contact data@realtors.org.

